Getting From the Newark Airport to Princeton

By Taxi or Shuttle

If you are taking taxi/shuttle to the student dorm, use **200 Elm Drive, Princeton NJ 08544** as your destination and give the following instruction to the driver:

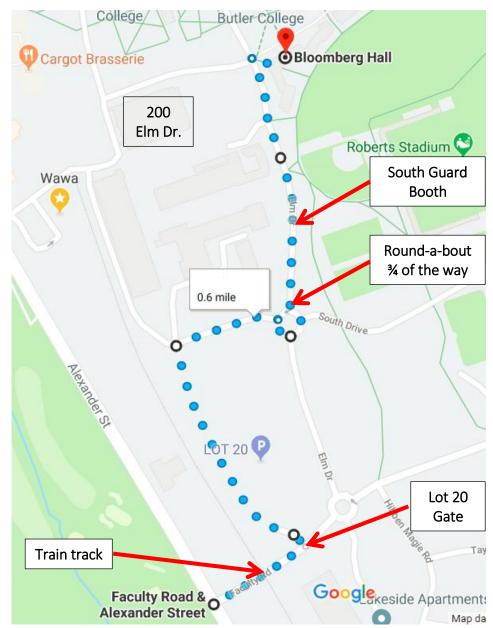
Instruction to taxi/shuttle driver:

Due to road closure on the campus, please exit US-1 South from Alexander Street, not Washington Road.

Turn off Alexander Street onto Faculty Road. After crossing over the train tracks and before the circular drive there is a big gate on the left, LOT 20 Gate. That is where you would turn in.

Bear to the left and follow road up to the **stop sign**. Make a **right** and proceed to the rounda-bout ¾ of the way around to the **guard booth**. The guard will allow the shuttles to 200 Elm to get keys and guests can either walk to Bloomberg or get dropped off.

Shuttles/taxis must exit the same way they entered campus.



By NJ Transit

The following guide is for people who take NJ Transit from the Newark Airport.

1. Look for AirTrain at your terminal.

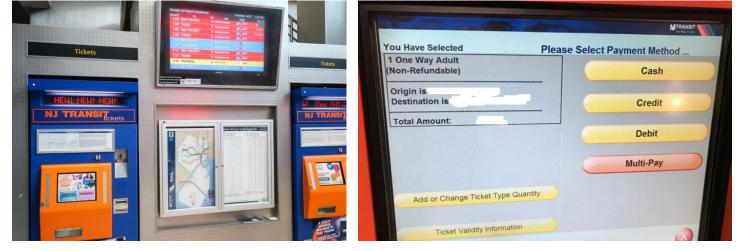




2. Purchase NJ Transit tickets at the ticket machine.

- From the Newark Airport to **Princeton Junction**: \$17.25 one way, about 1 hour's ride. Recommended for people who are staying at hotels.
- From the Newark Airport to **Princeton Station**: \$19:00 one way, about 1 hour and 15 minutes' ride. Recommended for people who head for the student dorm.

You may request for receipts.

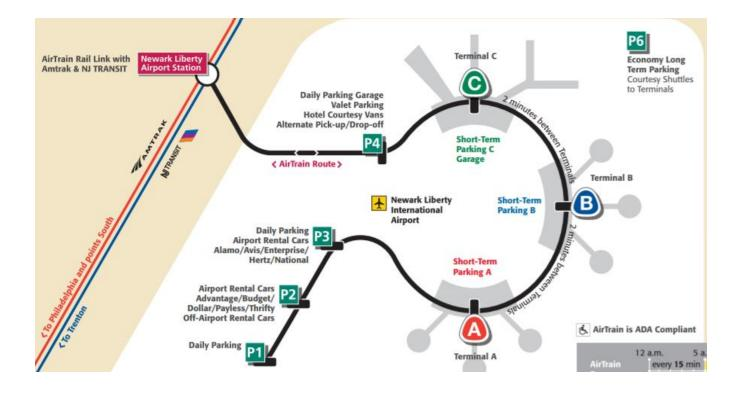


3. Scan tickets to take the AirTrain.



4. AirTrain Route

Terminal A \rightarrow Terminal B \rightarrow Terminal C \rightarrow P4 \rightarrow AirTrain Rail Link, which is the Newark Int'l Airport Station, where you will board NJ Transit.



5. Get off at AirTrain Rail Link and proceed to the platform of Northeast Corridor Line.

Princeton is in the same direction as Trenton and Philadelphia.

You will take Northeast Corridor Line, which makes stops at Princeton Junction and Princeton Station on its way to Trenton.

Informational screens can be found hanging overhead on the platform and in the glass waiting room.



6. Look for the next Northeast Corridor Line that is arriving.

The screen will show the track number and update the arriving time.

Iewark Intl Airport Departu PARTS 706 New York-SEC 7.15 New York-SEC 7.16 Rahway 7.21 New York-SEC 7.26 Trenton 7.30 Long Branch 7.38 Trenton 7.38 Trenton 8.04 New York-SEC 8.15 New York-SEC	ITRK LINE TRK A Northeast Corrdr A No Jersey Coast 5 Northeast Corrdr 5 Northeast Corrdr 6 Northeast Corrdr 7 Northeast Corrdr 8 No Jersey Coast 7 No Jersey Coast 7 No Jersey Coast	TRAIN N 7856 N 7256 N 7669 N 7858 N 7867 N 7269 N 7869 N 7869 N 7860 N 7260 N 7260 N 7260 N 7260 N 7260 N 7260 N 7673	In 20 Mins In 20 Mins In 25 Mins
New York-SEC	5 No Jersey Coasi		
8:15 New 8:16 Rahway TID-A/1:1	editri Quane		

Not all Northeast Corridor trains stop at Princeton Junction or Princeton. The following cheat sheet shows which ones run between **Newark Int'l Airport Station** and **Princeton Junction** in weekday afternoons.

Departing from	_	_	-	_	_		_						_		_	-	_	a	0 0	0	-	0 0	0	And a local division of the	Q	-	0	-	-	u .	Q	u	u u	·	u		u	4 4	u u	u	u	u u	u	u	u	· -		-
NEW YOR	122	100	14 12 43	05 12 1	1 18 13	11 06 1	10 38	10 20	1011	954	5 938	93	906	841	2 837	16 822	807 8	3 749	122 7	720	5 7 0 9	47 70	539 6	637 6	616	2 614	01 612	555 6	551 5	542	c537	9 537	25 52	521 5	513	508	1 503	50 50	433 4	9 431	6 429	113 41	407 4	342	330	327	320	307 3
Secaucus Junctio	1 31	109	23 12 52	14 122	1 28 13	11 16 1	10 47	1030	10 20	1004	4 948	94	915	851	8 47	25 831	817 8	2	71	729	5 7 19	56 71	6	646	625	1	621	505	601 6	552	c5 47	0 547	35 54	531 5	523	518	1	59 5	442 4	B	6 4 38	22 42	417 4		340	336	330	16 3
via PATH 🖚 from WTC	105	1230	55 12:30	55 11 5	101 11	1046 1	1016	10 01	1001	932	2 922	92	8 5 2	832	822	02 8 12	752 8	2 732	707 73	7 12	2 657	37 65	27 6	627 6	609	1 601	49 601	545 5	541 5	533	533	1 525	17 52	513 5	5 0 5	501	3 449	41 4 5	421 4	1 417	2 421	02 40	3 52 4	3 16	3 16	301	301	6 .
arrive NEWARK	1 30	12 55	17 12 55	2 17 12 1	1 23 1	11 08 1	1038	10 23	1023	954	4 944	94	914	854	8 4 4	24 8 34	814 8	4 754	729 71	734	4 719	59 71	649 6	649 6	631	3 623	11 623	507 6	603 6	5 55	5 55	3 547	39 54	5 35 5	527	523	5 511	03 51	443 5	3 4 3 9	4 443	24 42	414 4	3 41	341	326	3 26	
NEWARK PENN ST	140	117	32 10	222 123	1 36 1.	11 24 1	1056	10 40	1030	10 13	5 959	95	924	5 900	1 856	35 84	8 26 8	2 805	738 8	740	4 728	05 72	955 7	657 E	637	2 630	18 632	616 6	611 8	602	603	0 556	47 55	541 5	534	5 29	21 519	510 5.	452 5	0 448	6 450	132 43	427 4	358	349	345	3 39	1
-> Nwk Int'l Airp	145	122	37 106	27 123	1 42 13	11 30 1	11 02	10.45	1036	10 19	0 10 04	100	930	906	5 901	41 8 46	832 8	B	81	746	0 734	11 73	1	703	643	636		523	6		609		53	5		535	7	53		6	2 456	44	433	404	355	3 51	345	
North Elizabet	1 49			31	1 45 12	11 33 1		1048		10 22	1007			909			835	1	8	749		14	7		646			528	6				56	5			0	53		9	5 459	44		408			348	:
Elizabet	152	127	12 111	34 124	148 13	11 36 1		1051		1026	10 10			912			838	4	8	752		18	7		649			531	6				59	5			3	53		2	8 502	44		411			351	1
Linde	1 58	132	18 117	39 12 4	1 53 12	11 42 1		1057		1031	1016			917			844	D	8	757		23	7		656			537	6				05	6			19	53		7	3 507	45		417			356	1
Rahwa	202	136	52 121	43 12 5	1 57 12	11 46 1	11 12	11 00	10.46	1035	0 10 19	101	940	921	5	856	848	4	751 8	801	0	27 74	17		701	1646		541	625 E		619	611	10	6			3	54		1	7 5 1	45		4 21	405		400	i
Metropar	2 08		57 1 26	12 5		11 52	11 17		10 52	1043	6	101	947	5	1915		856	9	58 8			33	17	17 17		16 52			631		1625	L6 17		5 59	13	L549		28	15	6 1505	516		4 47	427 L	410			
Metuche	213		131	10		11 57	11 22		10.56	10.47	0	102	951)	19 20		901	4	803 8			38	17	1722		16 57			636		16 30	1622		604	18	1554		33	15	1 1510	521		4 52	432 1	414			
Ediso	218		07 138	10		1202	11 27		11 01	10 52	5	102	956	5	1925		906	B	8 808		т	43	17	1727		17 03			16 41		1636	1627		609	18	1559		38	15	5 15 15	525		4 57	437 L	419			
New Brunswic	223		11 1.40	11		1207	11 31		11.05	L1057			10 00		1930	12	910 19	2 1829	813 8		1756	18	18 17	1732 17		6 17 07	1656		646		16 10	1632		614	13	1604		43	15	9 1520	520		5.02	4 12 L	423	14.13		
Jersey Avenu	228		16 1/15			10000	11 36			11 06		1.000	10.05		1934		915 15	1834	817		1801			741 17		1 17 12			650		16 14			6 19		612		50	37	5 20	-			4 18	10000			
Princeton Jo	12.42		20	112			11 49		L11 23				10 17		1947	20	0.77 .6	0 . 0 40			10.14	00					52 17 15	10		0.07	1000	2	10.2	0.00	E 07				5.25		1.5.45	00		5.01	440			
via Princeton Shuttle	12.42	-	_	13	_		1207		111 28				L10 22		1954	20	0.54 -5	5 1853	-0.1		18 19	10	47 18				07 17 27	100	-	6 47	17 07 1	2	162	0.47			16 00			0	1600	16		E 10	448		ł	-
arrive Princeton			10	10			12 12		11 33				10 27		959			5 858			824	24		1			12 732				712	2	63	652			6.05			5	6.00	21		5 21	453		- 1	

<https://bordercrossing.princeton.edu/wp-content/uploads/sites/501/2018/06/NJ.Transit-weekdays.jpg>

7. Ride NJ Transit to Princeton area.

It is about an hour's train ride to **Princeton Junction**. If you plan to go to **Princeton Station**, the conductor will let you keep the ticket for the next leg of ride.

8. Get off at Princeton Junction.

Here you have options:

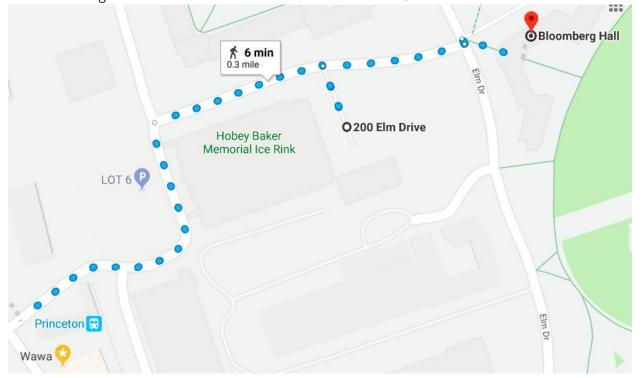
a) Hire a cab to the hotel or the Princeton University campus (See Instruction to taxi/shuttle driver on page 1).

b) Transfer to Dinky, which takes you to **Princeton Station** on the campus in five minutes.



9. Arrive at Princeton Station

The Bloomberg Hall is six minutes' walk from the train station.



For information about how to obtain your dorm key and find your room, please look for emails with the subject line "Princeton University Dormitory Housing."

10. Public Safety:

Address: 200 Elm Drive, Princeton NJ 08544 Tel: +1 (609) 258-1000



11. Bloomberg Hall

The Arch

